Proposed Rate Increase for Water and Sewer Rates

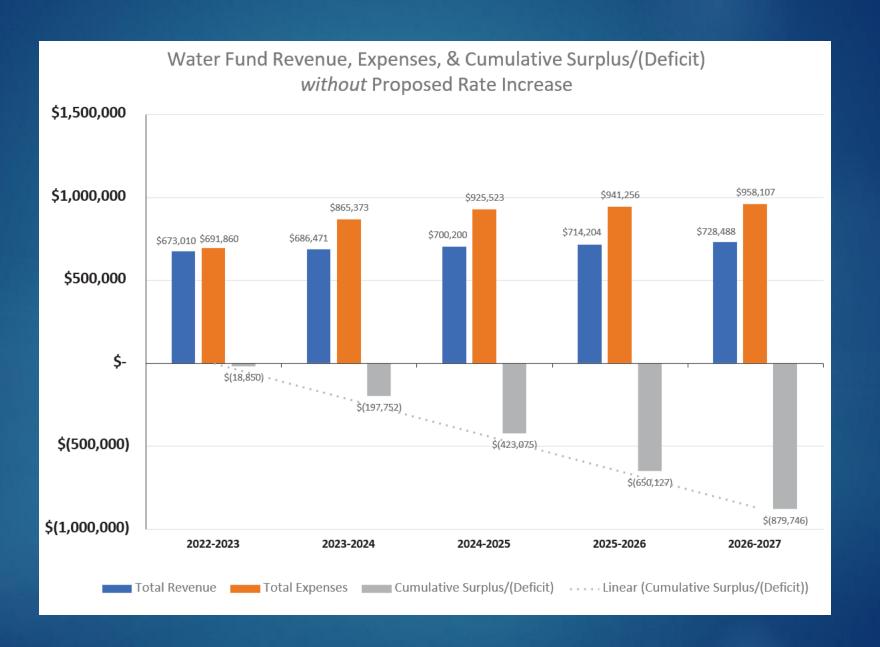
PUBLIC HEARING
MAY 11, 2023
VILLAGE OF SKANEATELES



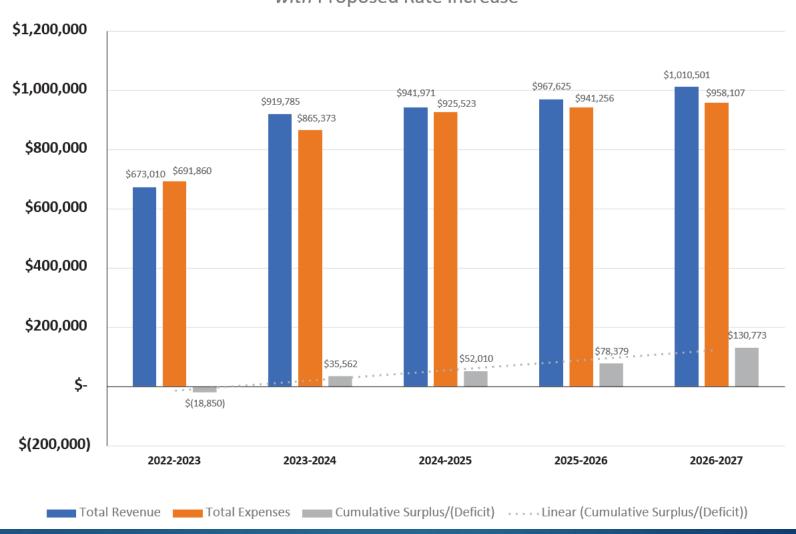
- We must deliver clean water & safely treat wastewater 24/7
- Dedicated Village employees make that happen
- Equipment to deliver water & treat wastewater must be maintained

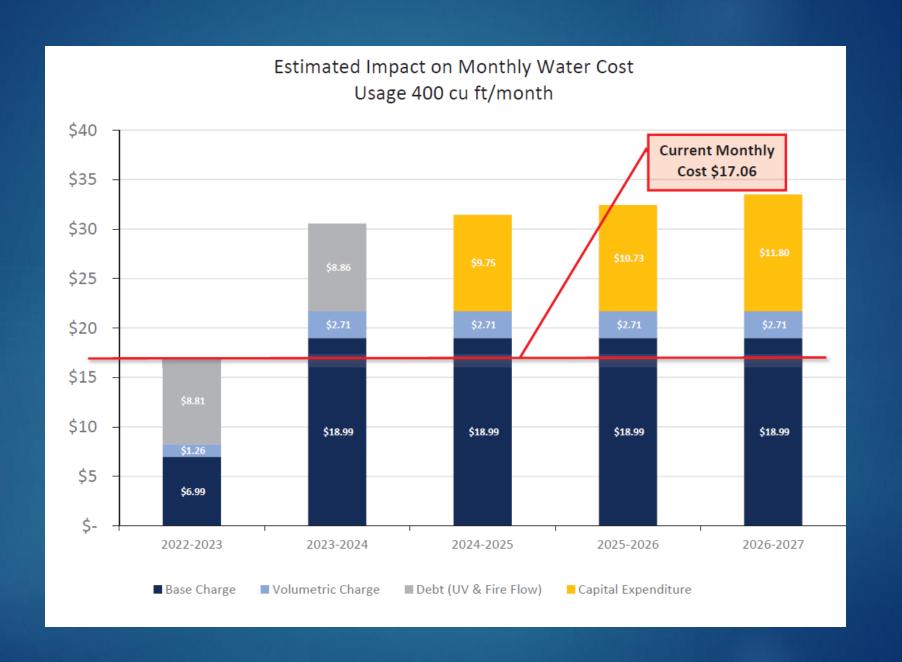
- Prior to 2010: Last water rate increase
- 2016: Last sewer rate increase
- Expenses > revenue
- Shortfalls taken from Village general fund

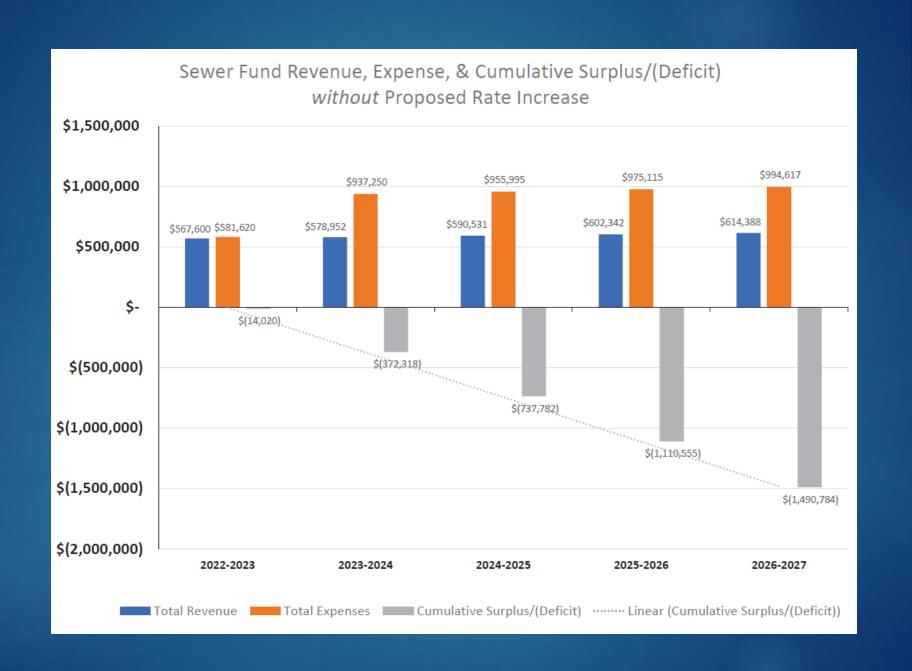
- Going forward, we will look at water & sewer rates annually
- Village leaders are actively investigating necessary future capital investments



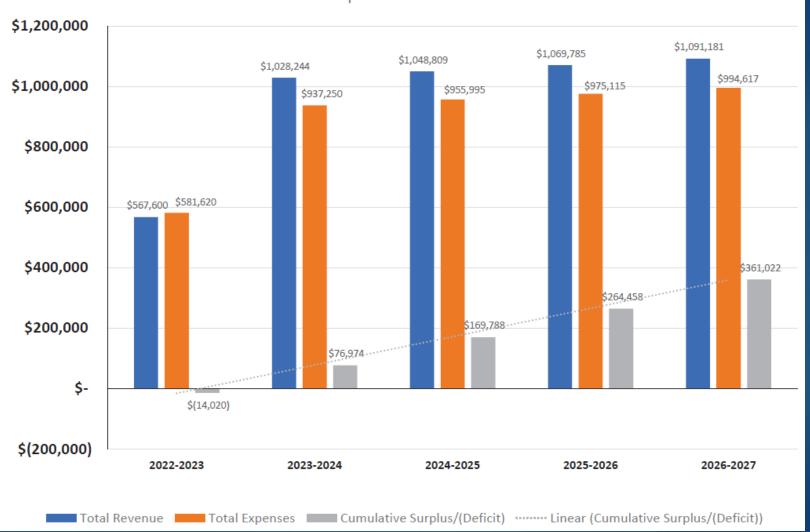




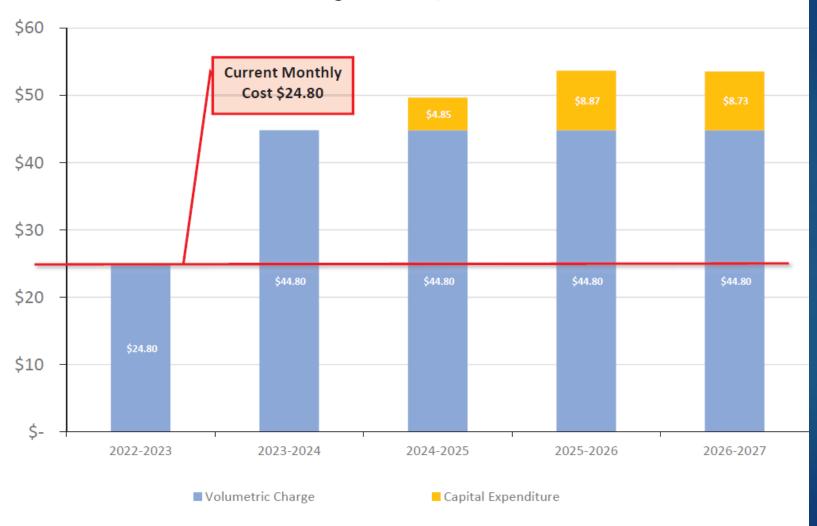




Sewer Fund Revenue, Expense, & Cummulative Surplus/(Deficit) with Proposed Rate Increase



Estimated Impact on Monthly Sewer Cost Usage 400 cu ft/month



VILLAGE OF SKANEATELES

Impact on Monthly Water & Sewer Costs

Usage 400 cu ft/month (2,992 gallons)

Fiscal Year 2022-2023

Fiscal Year 2023-2024

Village of Skaneateles www.villageofskaneateles.com									Village of Skaneateles www.villageofskaneateles.com									
26 Fennell St., Skaneatel	es, NY 1315	52							26 Fennell St., Skaneatele	es, NY 1315	2							
(315)685-3440 Combi					Combined !	Monthly Utility	Bill		(315)685-3440					Combined Monthly Utility Bill				
					vice Address						Serv			ervice Address				
					ount Number			-	Customer Name				Account	t Number				
				Previous Balance					Customer Address				Previous	Balance	alance		-	
				Amount Paid Total Past Due			\$	-				Amount Paid				-		
							\$						Total Pas	t Due		\$	-	
For Customer Service cal	I (315)685-3	3440							For Customer Service cal	I (315)685-3	3440					—		
	g Dates	Dates						Reading Dates										
Service	From	To	Previous	Current	Usage	Rate	Α	mount	Service	From	То	Previous	Current	Usage	Rate	Α	moun	
Water Charges	3/17/23	4/21/23	17863	18263	up to 350	Minimum	\$	6.99	Water Charges	6/17/23	7/21/23	17863	18263	up to 350	Minimum	\$	18.9	
Usage over 350					50	0.0252	\$	1.26	Usage over 350					50	0.0543	\$	2.	
UV Disinfection					400	0.0055	\$	2.20	UV Disinfection					400	0.0057	\$	2.	
Fire Flow Improvement					400	0.0165	\$	6.61	Fire Flow Improvement					400	0.0165	\$	6.	
Sewer Charges					400	0.0620	\$	24.80	Sewer Charges					400	0.1120	\$	44.	
						Service Charge	s	3.25							Service Charge	s	3	
Electric Usage Charges	3/18/23	4/18/23	67867	69324	1457	0.03400	5	49.54	Electric Usage Charges	6/18/23	7/18/23	67867	69324	1457	0.03400	5	49.	
Power Adjustment					1457	0.005179	s	40.76	Power Adjustment					1457	0.005179	s	40.	
1 Cubic Foot = 7.48 Gallons Total Due 400 Cubic Feet = 2,992 Gallons After 5/15/23						\$ 135.41		1 Cubic Foot = 7.48 Gallons 400 Cubic Feet = 2,992 Gallons				•	Total Due		\$	168.		
						/23 \$ 137.44						After 8/15/23				171.		
				T-4-11**	Ch		S	17.00					Tabalita	atau Char		Ś	20.	
				· · · · · · · · · · · · · · · · · · ·				17.06 24.80					Total Water Charges Total Sewer Charges				30.5 44.8	
				Total set	wer charge	•	\$	41.86					Total Se	wer charge	3	\$	75.3	
							Ş	41.86								Ş	/5.	

SAMPLE INVOICES FOR ILLUTRATION PURPOSES ONLY